

# BATHROOM of your

SHOWER ENCLOSURES

JETTED STEAM SHOWERS

SHOWER COLUMNS

ANTIQUE VANITIES

**EURODESIGN VANITIES** 

**GLASS VANITIES** 

STONE VANITIES

VESSEL SINKS

**FAUCETS** 







# Bathroom of Your Dreams™

Thank you for your interest in Bath Authority.

We are one of the fastest growing global manufacturers and distributors of bathroom products for residential and commercial markets. With operations in Europe, Asia and United States and an expanding North American distribution network, Bath Authority provides its clients with innovative bathroom showers, steam rooms, vanities, faucets and specialty products under its **Bath Authority** and **DreamLine** brands.

Our mission is to provide bathroom products of the highest quality, creative design and exceptional value. We meet these goals by building on a corporate culture of innovation, intense commitment to quality, attention to detail, high performance teams in all aspects of our business and a constant focus on our customers.

If you have been waiting to build the Bathroom of Your Dreams<sup>TM</sup> - choose Bath Authority<sup>TM</sup> DreamLine<sup>TM</sup> products to bring your bathroom design ideas to life.

Val Shtraks

Managing Partner Bath Authority LLC

# Table of contents

. IFT	TED.	ST	$F\Delta N$	$\sqrt{1}$	$H \cap V$	M/FRS
$\cup$ $\square$		$\smile$	-	$\vee$ 1 $\smile$		/ V L I I U

SHOWER ENCLOSURES 8

SHOWER DOORS 18

SHOWER COLUMNS 20

ANTIQUE VANITIES 24

EURODESIGN VANITIES 36

GLASS VANITIES 48

GLASS VESSEL SINKS 58

STONE VANITIES 60

STONE VESSEL SINKS 64

VANITY AND BATH TUB FAUCETS 66

### **JETTED & STEAM SHOWERS**

OWERS

 $\mathbf{D}_{\mathsf{reamLine^{TM}}}$  Jetted and Steam showers transform your standard bathroom into a home spa. The perfectly designed high quality single piece back wall, tray and roof form the main structure of the shower Individual valve controls cabin. for water massage jets, hand-held shower and top "rain shower" bring you the ultimate shower experience. An integrated thermostatic valve provides a constant pleasant water temperature for each shower session. Built-in seats and accessory compartments complete our thoughtful cabin designs. Optional Steam Kit offers you yet another dimension in showering. Steam has been known through the ages to be of great benefit to both body and soul, and now DreamLine™ Steam Showers bring spa-style steam baths to your home.

### TABLE OF CONTENTS

Atlantica	5
Pacifica	5
Niagara	6
Oceana	6
Murano	7





# 52 7/8 82 5/8



### **ATLANTICA**

### JETTED STEAM SHOWER

### **Standard Features:**

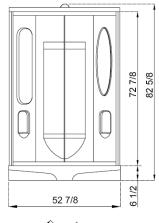
- Fiberglass reinforced Acrylic/ABS tray with stainless steel leveling legs
- o Acrylic/ABS back wall with integrated seat
- Six adjustable body jets
- o 3-way adjustable hand shower
- Thermostatic valve control
- o 4-position water control diverter
- Wall mirror and accessory compartments
- o 1/4" tempered safety clear glass

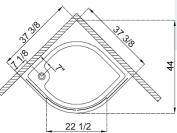
### **Optional Features:**

- o Roof kit with "Tropical Rain" shower
- Steam kit 2kW/110V generator and On/Off control

Model Number	Description
SHJC-1238386-01	Chrome Exterior Trim
SHJC-1238386-00	White Exterior Trim
SHRK-1138380-00	Roof Kit
SHSK-2000-00	Steam Kit 2kW







# **PACIFICA**

### JETTED STEAM SHOWER

### **Standard Features:**

- Fiberglass reinforced Acrylic/ABS tray with stainless steel leveling legs
- o Acrylic/ABS back wall with integrated seat
- Six adjustable body jets
- o 3-way adjustable hand shower
- Thermostatic valve control
- o Individual water control diverters
- Wall mirror and accessory compartments
- 1/4" tempered safety clear glass

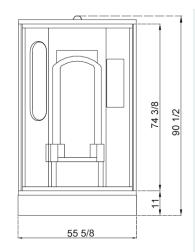
### **Optional Features:**

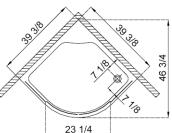
- Roof kit with "Tropical Rain" shower
- Steam kit 2kW/110V generator and On/Off control

Model Number	Description
SHJC-1138386-01	Chrome Exterior Trim
SHJC-1138386-00	White Exterior Trim
SHRK-1138380-00	Roof Kit
SHSK-2000-00	Steam Kit 2kW

# **JETTED & STEAM SHOWERS**







### **NIAGARA**

### JETTED STEAM SHOWER

### **Standard Features:**

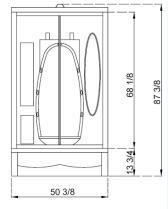
- Fiberglass reinforced Acrylic/ABS tray with stainless steel leveling legs and removable front skirt
- o Acrylic/ABS roof with "Tropical Rain" shower
- o Acrylic/ABS back wall with integrated seat
- o Ten adjustable body jets
- o 3-way adjustable hand shower
- o Individual water control diverters
- Foot massager with jets
- o 1/4" tempered safety clear glass

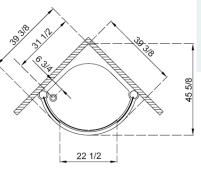
### **Optional Features:**

 Steam kit - 4kW/220V generator and On/Off/Time/Temperature control

Model Number	Description
SHJC-2140406-01	Chrome Exterior Trim
SHJC-2140406-00	White Exterior Trim
SHSK-4000-00	Steam Kit 4kW







# OCEANA JETTED STEAM SHOWER

### **Standard Features:**

- Fiberglass reinforced Acrylic/ABS tray with stainless steel leveling legs and removable front skirt
- o Acrylic/ABS roof with "Tropical Rain" shower
- o Acrylic/ABS back wall with integrated seat
- Seven adjustable body jets
- o 3-way adjustable hand shower
- o Individual water control diverters
- Mini tub with water fall filler
- o Foot massager with jets
- Wall mirror and accessory compartments
- o 1/4" tempered safety clear glass

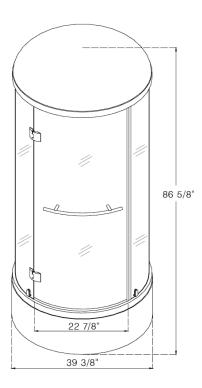
### **Optional Features:**

 Steam kit - 4kW/220V generator and On/Off/Time/Temperature control

Model Number	Description
SHJC-3140406-00	White Exterior Trim
SHSK-4000-00	Steam Kit 4kW








# MURANO JETTED STEAM SHOWER

### **Standard Features:**

- o Full surround glass design
- Six adjustable body jets
- o 3-way adjustable hand shower
- o Mini tub with integrated seat
- Hinged curved glass door with towel bar handle
- Fiberglass reinforced Acrylic/ABS tray with stainless steel leveling legs, removable front skirt and integrated seat
- o 1/4" tempered safety grey glass

Model Number	Description
SHJC-4140006-01	Chrome Exterior Trim

# **Shower Frame Finish Options**



White (-00)



Chrome (-01)

### SHOWER ENCLOSURES



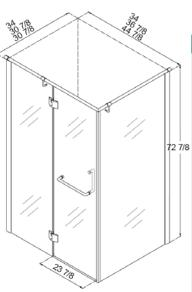
 $\Gamma$ hey are all very different - round, rectangular, neo-angle, D-shaped but all of the DreamLine™ shower enclosures share the same basic lineage. All of these shower enclosures are made of tempered safety glass combined with anodized aluminum profiles. Enclosure glass may be installed on custom tiled trays or for streamlined installation may be combined with optional DreamLine<sup>TM</sup> shower trays. Available in a variety of sizes, shapes and finishes these shower enclosures are designed for installation against finished acrylic or tiled walls. Add a simple shower head or an advanced DreamLine<sup>TM</sup> Shower Column and create the Bathroom of Your Dreams<sup>TM</sup> with DreamLine™ shower enclosures.

### TABLE OF CONTENTS

Quad	9
Neo	9
Crystal	10
Destiny	10
Sector	11
Circo	11
Panorama	12
Crescent	12
Horizon	13
Enclosure back wall	14
Enclosure travs	15







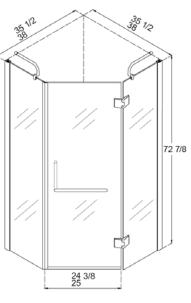
### **QUAD** SHOWER ENCLOSURE

### Features:

- Hinged door with full length magnetic door latch
- o 3/8" tempered safety clear glass
- Anodized aluminum profiles
- Visible fixtures in chrome (-01) finish
- Stainless steel hinges, door handles and top bar
- Reversible for "Right" or "Left" configuration
- o Designed to install against finished walls
- Optional fiberglass reinforced acrylic tray

Model Number	Glass Thickness	Size	Matching Tray
SHEN-1034348	3/8"	34" x 34" x 72 7/8"	SHTR-1036360
SHEN-1031378	3/8"	30 7/8" x 36 7/8" x 72 7/8"	SHTR-1034401(2)
SHEN-1031458	3/8"	30 7/8" x 44 7/8" x 72 7/8"	SHTR-1034481(2)





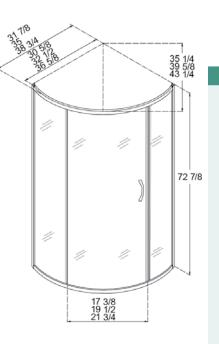
### **NEO** SHOWER ENCLOSURE

- Hinged door with full length magnetic door latch
- o 3/8" tempered safety clear glass
- o Frameless glass design
- o Anodized aluminum profiles
- Stainless steel hinges, door handles and top glass support bars
- o Visible fixtures in chrome (-01) finish
- Reversible for "Right" or "Left" door opening
- Designed to install against finished walls
- Optional fiberglass reinforced acrylic tray

Model Number	Glass Thickness	Size	Matching Tray
SHEN-2036368	3/8"	35 1/2" x 35 1/2" x 72 7/8"	SHTR-2038380
SHEN-2038388	3/8"	38" x 38" x 72 7/8"	SHTR-2041410

# SHOWER ENCLOSURES





# **CRYSTAL** SHOWER ENCLOSURE

### Features:

- o 1/4" tempered safety clear glass
- o Sliding tempered clear glass door
- Visible fixtures in chrome (-01) finish
- Anodized aluminum profiles
- Reversible for "Right" or "Left" door opening
- Designed to install against finished walls
- Optional fiberglass reinforced acrylic tray

Model Number	Size	Matching Tray
SHEN-4132326	30 5/8" x 30 5/8" x 72 7/8"	SHTR-4034340
SHEN-4135356	32 1/2" x 32 1/2" x 72 7/8"	SHTR-4036360
SHEN-4138386	36 5/8" x 36 5/8" x 72 7/8"	SHTR-4040400



# 42 1/2 38 5/8 80 90 90 22 5/8

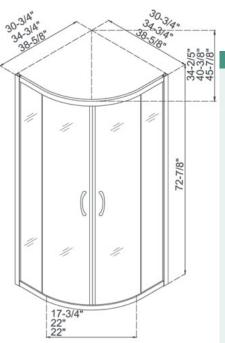
# **DESTINY**SHOWER ENCLOSURE

- o 1/4" Tempered safety clear glass
- Two sliding tempered clear glass doors
- o Anodized aluminum profiles
- Designed to install against finished walls
- Visible fixtures finish options: white (-00) chrome (-01)
- Optional fiberglass reinforced acrylic tray

Model Number	Size	Matching Tray
SHEN-6038386	41 7/8" x 41 7/8" x 72 7/8"	SHTR-6040400







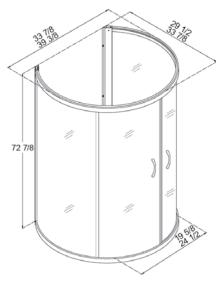
### **SECTOR** SHOWER ENCLOSURE

### Features:

- o 1/4" tempered safety clear glass
- Sliding tempered glass doors
- Visible fixtures in chrome (-01) finish
- Anodized aluminum profiles
- Designed to install against finished walls
- Optional fiberglass reinforced acrylic tray

Model Number	Size	Matching Tray
SHEN-7031316	30 3/4" x 30 3/4" x 72 7/8"	SHTR-7032320
SHEN-7035356	34 3/4" x 34 3/4" x 72 7/8"	SHTR-7036360
SHEN-7039396	38 5/8" x 38 5/8" x 72 7/8"	SHTR-7040400





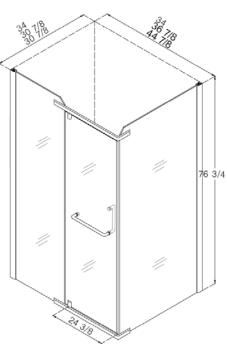
### CIRCO SHOWER ENCLOSURE

- o 1/4" tempered safety clear glass
- Sliding tempered glass doors
- Visible fixtures in chrome (-01) finish
- Anodized aluminum profiles
- Designed to be installed against flat finished wall
- Optional fiberglass reinforced acrylic tray

Model Number	Size	Matching Tray
SHEN-5030346	29 1/2" x 33 7/8" x 72 7/8"	SHTR-5033390
SHEN-5034416	33 7/8" x 39 3/8" x 72 7/8"	SHTR-5036430

# **SHOWER ENCLOSURES**





### **PANORAMA**

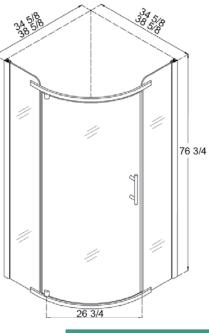
SHOWER ENCLOSURE

### Features:

- Pivot door with full length magnetic door latch
- o 3/8" tempered safety clear glass
- Visible fixtures in chrome (-01) finish
- Anodized aluminum profiles
- Reversible for "Right" or "Left" configuration
- Designed to install against finished walls
- Visible fixtures finish options: chrome (-01) brushed nickel (-04) polished brass (-05)
- Optional fiberglass reinforced acrylic tray

Model Number	Glass Thickness	Size	Matching Tray
SHEN-1134348	3/8"	34" x 34" x 76 3/4"	SHTR-1036360
SHEN-1131378	3/8"	30 7/8" x 36 7/8" x 76 3/4"	SHTR-1034401(2)
SHEN-1131458	3/8"	30 7/8" x 44 7/8" x 76 3/4"	SHTR-1034481(2)





### **CRESCENT**

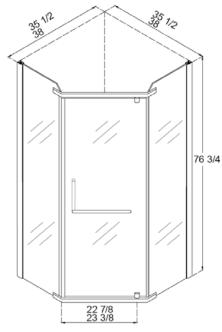
SHOWER ENCLOSURE

- Pivot Door with full length magnetic door latch
- o 1/4" tempered safety clear glass
- o Frameless glass design
- Anodized aluminum profiles
- Reversible for "Right" or "Left" door opening
- Designed to install against finished walls
- Visible fixtures finish options: chrome (-01) brushed nickel (-04) polished brass (-05)
- Optional fiberglass reinforced acrylic tray

Model Number	Glass Thickness	Size	Matching Tray
SHEN-7135356	1/4"	34 5/8" x 34 5/8" x 76 3/4"	SHTR-7036360
SHEN-7138386	1/4"	38" x 38" x 76 3/4"	SHTR-7040400







# **HORIZON**

### SHOWER ENCLOSURE

### Features:

- o Pivot Door with full length magnetic door latch
- o 3/8" tempered safety clear glass
- o Frameless glass design
- o Visible fixtures in chrome (-01) finish
- Anodized aluminum profiles
- o Reversible for "Right" or "Left" door opening
- o Designed to install against finished walls
- O Visible fixtures finish options: chrome (-01) brushed nickel (-04) polished brass (-05)
- Optional fiberglass reinforced acrylic tray

Model Number	Glass Thickness	Size	Matching Tray
SHEN-2136368	3/8"	35 1/2" x 35 1/2" x 76 3/4"	SHTR-2038380
SHEN-2138388	3/8"	38" x 38" x 76 3/4"	SHTR-2041410

# **Shower Frame Finish Options**









**Polished Brass** (-05)

Model	White	Chrome	Brushed Nickel	Polished Brass	Sliding Door	Hinge Door	Pivot Door
QUAD		•				•	
NEO		•				•	
CRYSTAL		•			•		
DESTINY	•	•			•		
SECTOR		•			•		
CIRCO		•			•		
PANORAMA		•	•	•			•
CRESCENT		•	•	•			•
HORIZON		•	•	•			•

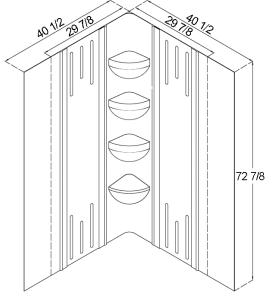
# SHOWER ENCLOSURE BACK WALL



DreamLine universal shower wall panels are both a functional and beautiful addition to any shower. These versatile shower wall panels are made of Acrylic/ABS advanced materials, are designed for quick install and engineered to trim-to-size for most Dream-Line enclosures. Ceramic tile walls for shower enclosures may look good, but are very difficult and expensive to install and even tougher to take care of. DreamLine shower wall panels install in hours and are easy to maintain and enjoy for years to come.

# **QWALL-02**SHOWER ENCLOSURE BACK WALL

- o 3 integrated soap or accessory shelves
- o Convenience corner foot rest
- Unique water proof connection of side walls and corner panels
- Trim-to-Size design for shower enclosures wall dimensions 30" to 40 1/2"



CRYSTAL enclosure and tray with back panel QWALL-02



# **SHOWER ENCLOSURE TRAYS**

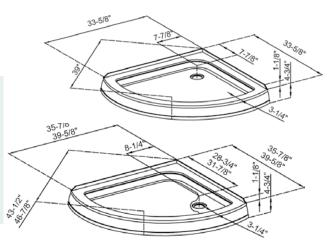


DreamLine high gloss acrylic shower trays (shower receptors) may be used in a custom shower project or combined with DreamLine Shower Enclosures for a complete shower installation. All of the shower trays come standard with slip-resistant textured floor patterns and integrated tile flanges. Each shower tray is fiberglass reinforced and comes with an opening ready for a compression fitting drain. Choose from a variety of sizes and for some models a "Right" or "Left" installation option.



# **CRYSTAL**SHOWER ENCLOSURE TRAY



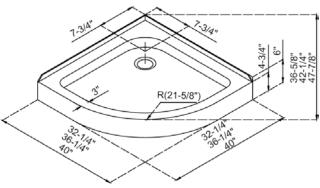


Model Number	Size
SHTR-4034340	33 5/8" x 33 5/8" x 4 3/4"
SHTR-4036360	35 7/8" x 35 7/8" x 4 3/4"
SHTR-4040400	39 5/8" x 39 5/8" x 4 3/4"

### **SECTOR**

SHOWER ENCLOSURE TRAY



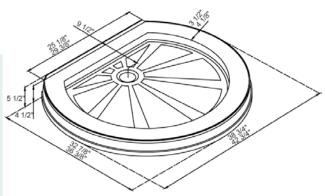


Model Number	Size
SHTR-7032320	32 1/4" x 32 1/4" x 4 3/4"
SHTR-7036360	36 1/4" x 36 1/4" x 4 3/4"
SHTR-7040400	40" x 40" x 4 3/4"

# **SHOWER ENCLOSURE TRAYS**

**CIRCO**SHOWER ENCLOSURE TRAY

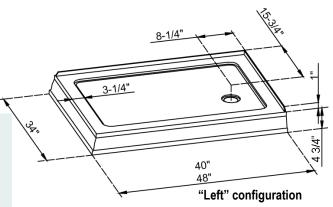




Model Number	Size
SHTR-5033390	32 7/8" x 38 3/4" x 4 3/4"
SHTR-5036430	36 3/8" x 42 3/4" x 4 3/4"

**QUAD**SHOWER ENCLOSURE TRAY

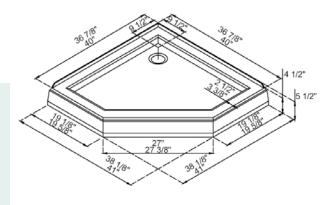




Model Number	Configuration	Size
SHTR-1034401	Left	34" x 40" x 4 3/4"
SHTR-1034402	Right	34" x 40" x 4 3/4"
SHTR-1034481	Left	34" x 48" x 4 3/4"
SHTR-1034482	Right	34" x 48" x 4 3/4"
SHTR-1036360	-	36" x 36" x 4 3/4"

# **NEO**SHOWER ENCLOSURE TRAY





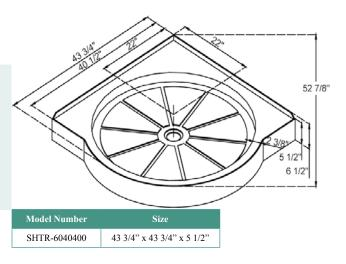
Model Number	Size
SHTR-2038380	38" x 38" x 4 3/4"
SHTR-2041410	41" x 41" x 4 3/4"



### **DESTINY**

SHOWER ENCLOSURE TRAY

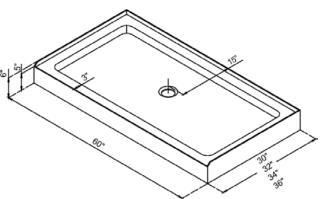




# **AMAZON**

SHOWER ENCLOSURE TRAY





Model Number	Size
SHTR-1030603	30" x 60" x 5"
SHTR-1032603	32" x 60" x 5"
SHTR-1034603	34" x 60" x 5"
SHTR-1036603	36" x 60" x 5"

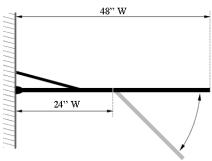
# **SHOWER DOORS**

DreamLine frameless hinged door and sliding shower door collections offer flaw-less function and elegance. All doors are made of tempered glass complimented by anodized aluminum profiles and frames in a variety of finishes. VISIONS and IN-FINITY sliding shower doors are designed for smooth and quiet operation with integrated rollers. All doors are available in 72" height for shower installation or 58" for tub installation.

### AQUA SHOWER DOOR

### Features:

- o Tempered 1/4" clear glass
- Anodized aluminum wall profile
- AQUA-C clear glass door reversable for "left" and "right" installations
- AQUA-S printed design glass door



**Brushed Nickel (-04)** 





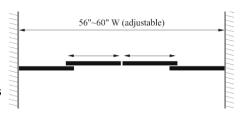


### **VISIONS**

SHOWER DOOR

### Features:

- o Two sliding doors
- Tempered 1/4" clear glass
- o Anodized aluminum profiles and frames
- o Adjustable between 56"-60"





Model Number	Size
SHDR-1160726	60"x72"
SHDR-1160586	60"x58"

### **AVAILABLE FINISHES:**





Chrome (-01)



Brushed Nickel (-04)






### Features:

- o Single sliding door design
- o Reversible for "Left" or "Right" door opening
- Tempered 1/4" clear glass
- o Anodized aluminum profiles and frames
- Adjustable between 56"-60"

Model Number	Size
SHDR-1060726	60"x72"
SHDR-1060586	60"x58"

### **AVAILABLE FINISHES:**





56"~60" W (adjustable)



# SHOWER COLUMNS

### **SHOWER COLUMNS**



With features like a hand held shower, adjustable body massage sprays, large top shower head and individual water controls, DreamLine<sup>TM</sup> shower panel turns your ordinary shower into a home spa. Add other elements of design like shelves, mirrors and accessory compartments, and your shower not only gets a beauty facelift but also becomes more functional. Installation is easy with only a hot and cold water connect and fast mounting on wall-attached brackets. Choose from models made of aluminum, acrylic or stone and a variety of options for the right solution for your shower.

### TABLE OF CONTENTS

SHCM-2648	21
SHCM-2358	21
SHCM-2050	21
SHCM-2718	22
SHCM-2578	22
SHCM-2033	22
SHCM-2728	23
SHCM-3031	23
SHCM-1007	23

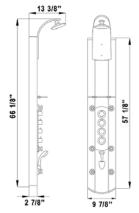


### SHCM-2648 SHOWER COLUMN



### Features:

- o Anodized aluminum body in satin finish
- o Self-cleaning 6" overhead shower head
- Six adjustable body sprays
- o Multifunction 4" hand shower and holder
- Thermostatic valve control
- o Individual water control diverters
- Shelf for shower accessories
- Visible plumbing fixtures in chrome finish
- o Back-to-wall or corner installation

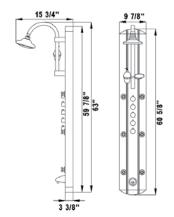


### SHCM-2358 SHOWER COLUMN



### Features:


- o Anodized aluminum body in satin finish
- o Self-cleaning 6" overhead shower head
- Six adjustable body sprays
- o Multifunction 4" hand & wall holder
- o Integrated tub filler spout
- o Thermostatic valve control
- Individual water control diverters
- Shower accessory holder
- Visible plumbing fixtures in chrome finish
- o Back-to-wall or corner installation



### SHCM-2050 SHOWER COLUMN



- o Anodized aluminum body in satin finish
- o Self-cleaning 7" square overhead shower
- o Four square and two round body sprays
- Multifunction square hand shower
- 3-position water control diverter (sprays, top shower and hand shower)
- o On/Off valve control
- o Thermostatic valve control
- Visible plumbing fixtures in chrome finish
- o Back-to-wall installation



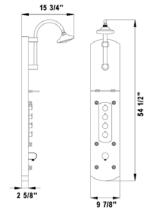
# **SHOWER COLUMNS**

**SHCM-2718** SHOWER COLUMN



### Features:

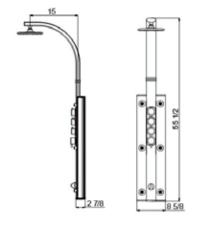
- o Anodized aluminum body in satin finish
- o Self-cleaning 6" overhead shower head
- Six adjustable body sprays
- Multifunction 4" hand shower
- Thermostatic valve control
- o Individual water control diverters
- o Shower accessory shelf
- Visible plumbing fixtures in chrome finish
- o Back-to-wall or corner installation



**SHCM-2578** SHOWER COLUMN



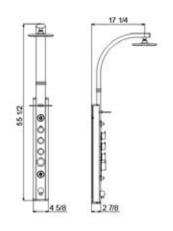
- o Anodized aluminum body in satin finish
- o 9" overhead shower
- Multifunction 4" handheld shower
- Six body sprays on movable side panels
- o Individual water control diverters
- o Thermostatic valve control
- o Visible plumbing fixtures in chrome finish
- o Back-to-wall or corner installation



**SHCM-2033** SHOWER COLUMN



- o Anodized aluminum body in satin finish
- o 9" overhead/handheld shower
- o Multifunction 4" handheld shower
- Two body sprays
- o Individual water control diverters
- Thermostatic valve control
- o Shower accessory shelf
- o Visible plumbing fixtures in chrome finish
- o Back-to-wall or corner installation



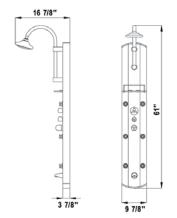


### SHCM-2728 SHOWER COLUMN



### Features:

- o Anodized aluminum body in satin finish
- o Self-cleaning 6" overhead shower head
- Six adjustable body sprays
- o Multifunction 4" hand shower
- Integrated tub filler spout
- o 3 function water control diverter
- o On/Off valve control
- o Thermostatic valve control
- o Visible plumbing fixtures in chrome finish
- o Back-to-wall or corner installation



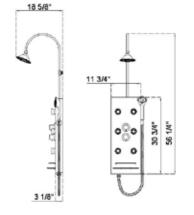
# SHCM-3031-00/01





### Features:

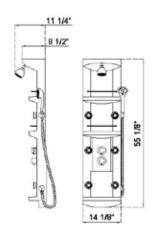
- Natural stone body
- o Self-cleaning 6" overhead shower head
- Six adjustable body sprays
- o Multifunction 4" hand shower
- Thermostatic valve control
- o 4-position water control diverter
- o Shower accessory shelf
- o Visible plumbing fixtures in chrome finish
- o Back-to-wall installation



### SHCM-1007 SHOWER COLUMN



- White Acrylic/ABS body
- Multifunction overhead shower
- Six adjustable body sprays
- Multifunction 4" hand shower
- Thermostatic valve control
- o 4-position water control diverter
- o Visible plumbing fixtures in chrome finish
- o Back-to-wall installation



### **ANTIQUE VANITIES**



DreamLine™ Antique Vanity designs bring you back to an elegant age of detail, beauty and character in bathroom furniture. The unique synergy of designs of yesteryear, advanced materials, exceptional finishing techniques and skilled artisans bring to life our Antique Vanity collection. Natural stone countertops and high quality porcelain sinks add the final touch to each of these bathroom centerpieces. Available in a number of standard finishes, variety of sizes from a small single sink to a spacious double, and a great choice of detailed designs you are sure to find the perfect vintage style vanity for your project. All of these vanities have ample storage, solid wood legs and frame, and hand crafted wood carving. Four distinct mirror styles are also available in matching colors to complete your bathroom design.

### TABLE OF CONTENTS

### ANTIQUE VANITIES

DLVBJ-002 2	5
DLVBJ-003 2	6
DLVBJ-017 2	7
DLVBJ-004 2	8
DLVBJ-005 2	9
DLVBJ-006 3	0
DLVBJ-011 3	1
DLVBJ-014 3	2
DIADI 015 2	_

### ANTIQUE MIRRORS

DLMBJ-1	34
DLMBJ-2	34
DLMBJ-3	35
DI MRI-4	34



Featuring double sinks with decorative carved accents, this vanity is sure to highlight any bathroom. Three working center drawers and two large side storage compartments with doors provide ample storage. A classic, warm wood finish is available in three colors – Antique White with off-white marble countertop, Antique Cherry and Antique Oak with black granite countertop. All countertops come with add-on backsplashes. Four distinct mirror styles are also available in matching color finish to complete your bathroom design.

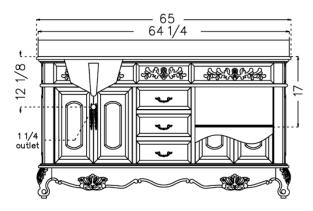
# **DLVBJ - 002**ANTIQUE VANITY

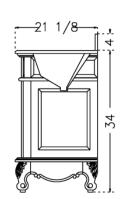






# 2 0 0 0 7





- o Solid wood (Birch) cabinet frame and legs
- Vanity cabinet doors and sides made of high quality wood MDF
- Undermount white porcelain oval shape sinks with overflows
- 3/4" thick hand-polished marble or granite top and backsplash
- Nitrocellulose Wood Lacquer (NC) finish applied for water protection
- Three working center drawers and two side compartments with doors
- o Optional mirrors
- Optional 3-hole faucets & plumbing accessories in antique bronze finish.
- o Dimensions: 65" W x 21" D x 34" H

# **ANTIQUE VANITIES**

# **DLVBJ - 003**ANTIQUE VANITY



DLVBJ-003AC Antique Cherry with optional DLMBJ-02AC Mirrors



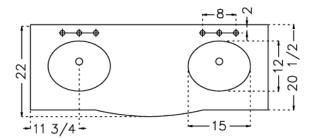
DLVBJ-003AY Antique Yellow with optional DLMBJ-02AY Mirrors

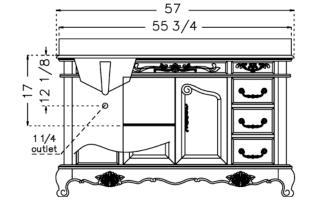
### Features:

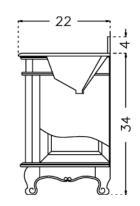
- o Solid wood (Birch) cabinet frame and legs
- Vanity cabinet doors and sides made of high quality wood MDF
- Undermount white color porcelain oval shape sinks with overflows
- 3/4" thick hand-polished marble or granite top and backsplash
- Nitrocellulose Wood Lacquer (NC) finish applied for water protection
- Six side drawers and central compartment with hinged doors
- o Optional mirrors
- Optional 3-hole faucets & plumbing accessories in antique bronze finish
- o Dimensions: 56" W x 21 5/8" D x 34" H

Featuring double sinks with decorative carved accents, this vanity is sure to highlight any bathroom. Six drawers (three on left and three on right side of the vanity cabinet) and a center storage compartment with two hinged doors provide for storage of toiletries. A classic, warm wood finish is available in three colors – Antique White with off-white marble countertop, Antique Cherry and Antique Yellow with cream color marble countertop. All countertops come with add-on backsplashes. A mirror is also available in matching color finish to complete your bathroom design.





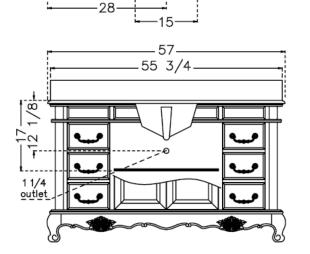


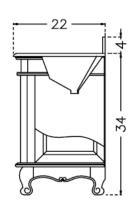




Large single sink cabinet with decorative carved accents, this vanity is sure to highlight any bathroom. Six drawers (three on left and three on right of the vanity) and a center storage compartment with two hinged doors provide for storage of toiletries. A classic, warm wood finish is available in three colors – Antique White with offwhite marble countertop, Antique Cherry and Antique Yellow with cream color marble countertop. All countertops come with add-on backsplashes. Add matching hutch DLHBJ-01 to complete both look and function of this vanity. A mirror is also available in matching color finish to complete your bathroom design.







# **DLVBJ - 017**ANTIQUE VANITY



DLVBJ-017AW Antique White with optional DLMBJ-002AW Mirror



DLVBJ-017AC Antique Cherry with optional DLHBJ-001AC Hutch

- Solid wood (Birch) cabinet frame and legs
- Vanity cabinet doors and sides made of high quality wood MDF
- Undermount white color porcelain oval shape sink with overflow
- 3/4" thick hand-polished marble or granite top and backsplash
- Nitrocellulose Wood Lacquer (NC) finish applied for water protection
- Six side drawers and central compartment with hinged doors
- Optional mirrors
- Optional 3-hole faucet & plumbing accessories in antique bronze finish
- o Dimensions: 56" W x 21 5/8" D x 34" H

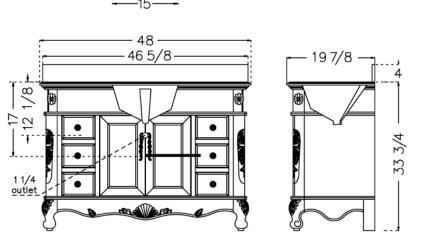
# **ANTIQUE VANITIES**

**DLVBJ - 004**ANTIQUE VANITY

Hand painted accents add to the unique design of this vanity. Available in Antique Green finish with green granite countertop or in classic Antique Oak with black granite countertop. All countertops come with add-on backsplashes. Six drawers (three on left and three on right of the vanity) and a center storage compartment with two hinged doors provide for storage of toiletries. Four distinct mirror styles are also available in matching color finish to complete your bathroom design.



- o Solid wood (Birch) cabinet frame and legs
- Vanity cabinet doors and sides made of high quality wood MDF
- Undermount white porcelain oval shape sink with overflows
- 3/4" thick hand-polished granite top and backsplash
- Nitrocellulose Wood Lacquer (NC) finish applied for water protection
- Six side drawers and central compartment with hinged doors
- Hand painted designs on cabinet front and doors
- o Optional mirror
- Optional 3-hole faucet & plumbing accessories in antique bronze finish
- o Dimensions: 47 7/8" W x 20" D x 34" H





Extensive hand carving on doors, corners and legs of this vanity give it a rich Victorian feel. Available in classic Antique Oak or Antique Cherry finish with black granite countertop. All countertops come with add-on backsplashes. Four hinged doors provide access for storage of bathroom accessories. Four distinct mirror styles are also available in matching color finish to complete your bathroom design.

# **DLVBJ - 005**ANTIQUE VANITY





- o Solid wood (Birch) cabinet frame and legs
- Vanity cabinet doors and sides made of high quality wood MDF
- Undermount white porcelain oval shape sink with overflows
- 3/4" thick hand-polished black granite top and backsplash
- Nitrocellulose Wood Lacquer (NC) finish applied for water protection
- Four front doors open to vanity storage compartments
- Optional mirror
- Optional 3-hole faucet & plumbing accessories in antique bronze finish
- o Dimensions: 41 3/8" W x 20"D x 34"H

# **ANTIQUE VANITIES**



**DLVBJ - 006**ANTIQUE VANITY

Two large front doors with hand carved detail open to a large storage compartment. Additional carving on sides, corners and legs of the vanity add intricate detail to this mid-size vintage style vanity. Available in three colors – Antique White with off-white marble countertop, Antique Cherry and Antique Oak with black granite countertop. Four distinct mirror styles are also available in matching color finish to complete your bathroom design.



**DLVBJ-006AC Antique Cherry** 



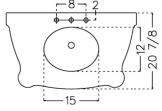


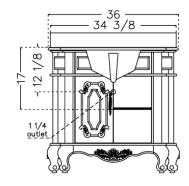
DLVBJ-006AO Antique Oak

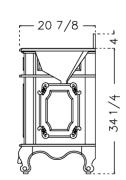
### Faaturas:

- Solid wood (Birch) cabinet frame and legs
- Vanity sides made of high quality wood MDF
- Undermount white porcelain oval shape sink with overflows
- o 3/4" thick marble or granite top and backsplash
- Nitrocellulose Wood Lacquer (NC) finish applied for water protection
- $\circ\,$  Two front doors open to a storage compartment
- o Optional mirror
- Optional 3-hole faucet & plumbing accessories in antique bronze finish
- o Dimensions: 36" W x 21 1/4" D x 34" H











An elegant smaller size antique vanity with two large front doors and hand carved details on top of the cabinet doors, corners and legs adds a perfect element of style to a small Victorian bathroom. The simple yet elegant design is further enhanced by the slight curves of cabinet sides. Available in three colors – Antique White with offwhite marble countertop, Antique Cherry and Antique Oak with black granite countertop. Four distinct mirror styles are also available in matching color finish to complete your bathroom design.





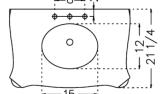


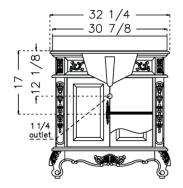
DLVBJ-011AW Antique White

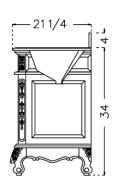




**DLVBJ-011AC Antique Cherry** 







**DLVBJ-011AO Antique Oak** 

- Solid wood (Birch) cabinet frame and legs
- Vanity cabinet doors and sides made of high quality wood MDF
- Undermount white porcelain oval shape sink with overflows
- 3/4" thick hand-polished marble or granite top and backsplash
- Nitrocellulose Wood Lacquer (NC) finish applied for water protection
- Two front doors open to a vanity storage compartment
- o Optional mirror
- Optional 3-hole faucet & plumbing accessories in antique bronze finish
- o Dimensions: 32 1/2" W x 21 1/8" D x 34" H

**DLVBJ - 014**ANTIQUE VANITY

An elegant smaller size antique vanity with two working drawers is the perfect addition to any bathroom. Hand carved wood detail adds elegance to this vintage style vanity. The simple yet elegant design is enhanced by the slight curve of cabinet sides. Available in Antique Cherry and Antique Oak with black granite countertop. Mirrors are also available in matching finish to complete the bathroom design.





**DLVBJ-014AC Antique Cherry** 

- Solid wood (Birch) cabinet frame and legs
- Vanity drawers and sides made of high quality wood MDF
- Undermount white color porcelain oval shape sink with overflow
- 3/4" thick hand-polished black granite top and backsplash
- Nitrocellulose Wood Lacquer (NC) finish applied for water protection
- Two working drawers and top drawer is decorative
- Optional mirror
- Optional 3-hole faucet & plumbing accessories in antique bronze finish
- o Dimensions: 34" W x 21 1/8" D x 34" H





T his elegant small vanity has beautiful carving on door and all cabinet surfaces. The large single door opens on two hinges to a storage space for bathroom accessories. The design is further enhanced by the cabinet's curve. Available in three colors – Antique White with off-white marble countertop, Antique Cherry and Antique Oak with black granite countertop. Mirrors styles are also available in matching finish.







**DLVBJ-015AW Antique White** 



**DLVBJ-015AO Antique Oak** 

- Solid wood (Birch) cabinet frame and legs
- Vanity door and sides made of wood MDF
- Undermount white porcelain oval shape sink with overflow
- 3/4" thick hand-polished marble or granite top and backsplash
- Nitrocellulose Wood Lacquer (NC) finish applied for water protection
- One front hinged door opens to a vanity storage compartment
- Optional mirror
- Optional 3-hole faucet & plumbing accessories in antique bronze finish
- o Dimensions: 25" W x 22 1/2" D x 33" H

# **ANTIQUE VANITY MIRRORS**



DLMBJ-1 Antique Oak



DLMBJ-1 Antique Green

# **DLMBJ - 001** ANTIQUE VANITY MIRROR

- Solid wood frames with hand carving.
- o Finish matches available vanity cabinets.
- o Dimensions: 32" W x 38" H



DLMBJ-1 Antique White



**DLMBJ-1 Antique Cherry** 

**DLMBJ - 002** 

o Solid wood frames with hand carving.

o Finish matches available vanity cabinets.

ANTIQUE VANITY MIRROR

o Dimensions: 27 7/8" W x 40" H



**DLMBJ-2 Antique Cherry** 





DLMBJ-2 Antique Oak



DLMBJ-2 Antique Green



**DLMBJ-2 Antique White** 



DLMBJ-2 Antique Yellow





DLMBJ-3 Antique White



DLMBJ-3 Antique Green



**DLMBJ-3 Antique Cherry** 

### **DLMBJ - 003** ANTIQUE VANITY MIRROR

- o Solid wood frames with hand carving.
- o Finish matches available vanity cabinets.
- o Dimensions: 32" W x 38" H



DLMBJ-3 Antique Oak



DLMBJ-4 Antique White



DLMBJ-4 Antique Oak

### **DLMBJ - 004** ANTIQUE VANITY MIRROR

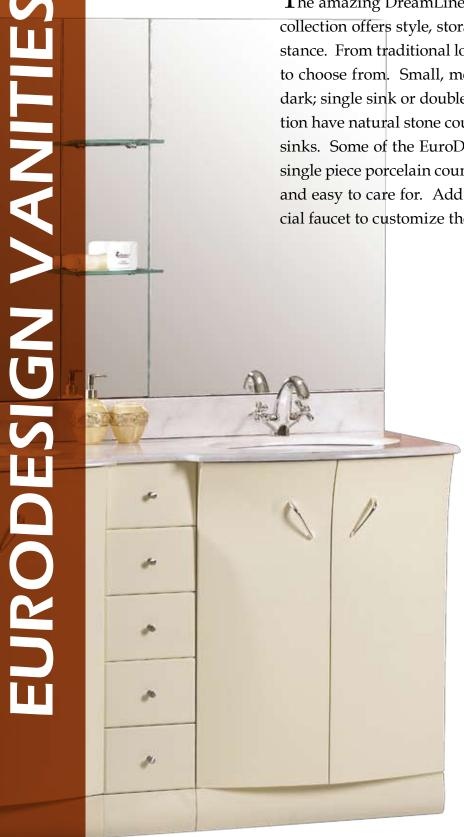
- o Solid wood frames with hand carving.
- o Finish matches available vanity cabinets.
- o Dimensions: 29 3/4" W x 36 3/4" H



**DLMBJ-4 Antique Cherry** 

# **EURODESIGN VANITIES**

The amazing DreamLine™ EuroDesign Ceramic Sink Vanity collection offers style, storage, superior design and lots of substance. From traditional looks to modern styles - there is much to choose from. Small, medium or large; light wood finish or dark; single sink or double – most of the vanities in this collection have natural stone countertops and high quality porcelain sinks. Some of the EuroDesign vanities come with an elegant single piece porcelain countertop sink - which is both beautiful and easy to care for. Add an optional mirror or choose a special faucet to customize the vanity of your choice.



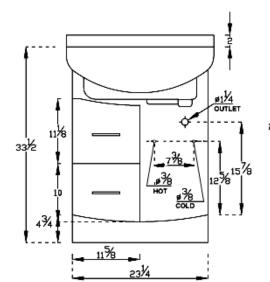
### TABLE OF CONTENTS

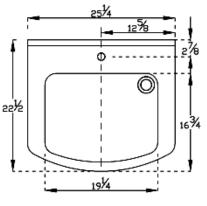
### EURODESIGN VANI-TIES

DLVRB-102	37
DLVRB-117	38
DLVRB-123	39
DLVRB-125	40
DLVRB-142	41
DLVRB-313	42
DLVRB-133	43
DLVRB-314-147	44
DLVRB-314-64	45
DLVRB-314-86	45
DLVRB-314-108	45
DLVRB-315-147	46
DLVRB-315-64	47
DLVRB-315-86	47
DLVRB-315-108	47









#### **DLVRB-102**

#### **EURODESIGN VANITY**

This compact bathroom vanity model offers a simple solution for contemporary bathroom styling. Even with its small footprint, this vanity offers an oversized porcelain sink and storage cabinet. Base cabinet is supplied fully assembled and available in two colors – White and Red Oak. Add optional faucet and mirror to complete the vanity design.





**DLVRB-102 White** 

- Vanity cabinet made of quality MDF
- One piece white porcelain basin with overflow ready for single hole faucet
- Two drawers and one side storage compartment with door
- Adjustable self closing door hinges
- Available in White and Red Oak (wood veneer) colors
- Durable water resistant polyurethane finish
- Optional matching mirror, drain and faucet
   Dimensions: 25 1/4"W x 22 1/2"D x 33 1/2"H

# **DLVRB-117**EURODESIGN VANITY

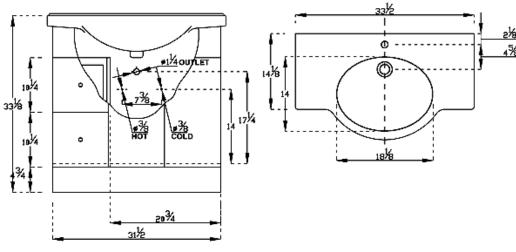
A practical vanity with an elegant single piece porcelain countertop sink. Two easy glide drawers and a two door lower cabinet provide generous storage space for toiletries. The base cabinet, which is available in White color, comes fully assembled. Add optional faucet and mirror to complete the vanity design.

#### Features:

- Vanity cabinet made of quality wood MDF
- One piece white porcelain basin with overflow ready for single hole faucet
- Two drawers and a two door cabinet
- o Adjustable self closing door hinges
- o Available in White color
- Durable water resistant polyurethane finish
- Optional matching mirror Dimensions:

33 1/2"W x 20 1/4"D x 33 1/8"H

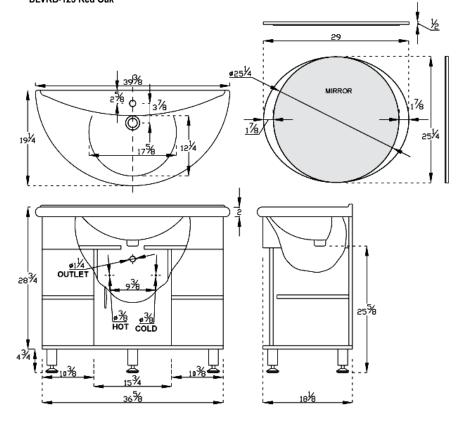








#### DLVRB-123 Red Oak



# **DLVRB-123**EURODESIGN VANITY

Unique semi-circle design of this vanity is both functional and beautiful. A single piece semi-circular porcelain countertop sink, four side shelves and under-sink storage compartment complete the design of this vanity. The cabinet is available in Read Oak and Walnut colors and comes fully assembled. Add optional faucet and mirror to complete the vanity design.



**DLVRB-123 Walnut** 

#### Features:

- Vanity cabinet made of quality wood MDF
- One piece white porcelain basin with overflow ready for single hole faucet
- One center door storage cabinet and four side shelves
- Adjustable self closing door hinges
- o Chrome finish adjustable leveling legs
- Available in Red Oak (wood veneer) and Walnut (wood veneer) colors
- o Durable water resistant polyurethane finish
- Optional matching mirror

Dimensions: 38 3/8"W x 19 1/4"D x 33 1/2"H

## DLVRB-125

**EURODESIGN VANITY** 

A combination of wood, ceramic and glass gives this vanity a designer look. A top drawer and two bottom storage compartments with doors provide convenient storage space. The larger bottom door is accented by a frosted glass insert. A single piece overhang porcelain sink with space for toiletries or towel adds function and convenience.



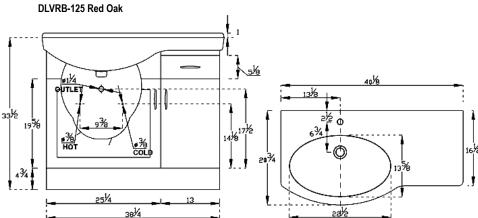
**DLVRB-125 Walnut** 

#### Features:

- o Vanity cabinet made of wood MDF
- o One piece white porcelain basin
- o One drawer and two bottom cabinets
- o Adjustable self closing door hinges
- Available in Red Oak (wood veneer) and Walnut (wood veneer) colors
- Durable water resistant polyurethane finish
- Optional matching mirror Dimensions:

40 1/8"W x 20 3/4"D x 33 1/2"H









# **DLVRB-142**EURODESIGN VANITY

Storage and convenience are the hallmarks of this vanity. Two drawers and four bottom compartments with individual doors provide considerable storage. Add an optional mirror with integrated side cabinets. The fully assembled cabinet comes with a marble countertop drilled for single hole faucet and an add-on backsplash.



DLVRB-142 Red Oak

#### Features:

- 3/4" beige marble top and backsplash with drilling for single hole faucet
- o Vanity cabinet made of wood MDF
- Undermount white porcelain sink
- o Adjustable self closing door hinges
- o Soft closing drawer guide rail system
- Available in Red Oak (wood veneer)
- and Walnut (wood veneer) colors
- $\ \, \circ \,\, \text{Durable water resistant polyurethane} \\$
- Optional mirror with two side cabinets
   Dimensions:

47 1/4"W x 21 1/4"D x 33"H

## DLVRB-313

**EURODESIGN VANITY** 

Looking for a beautiful bathroom vanity with many individual storage drawers and cabinet
space – this model is the right
choice. If more space is needed
then found in its five drawers
and the three door bottom cabinet, just add the optional mirror
with integrated side cabinet, two
shelves and halogen lights. The
fully assembled cabinet comes
with a marble countertop and an
add-on marble backsplash.



**DLVRB-313 White** 

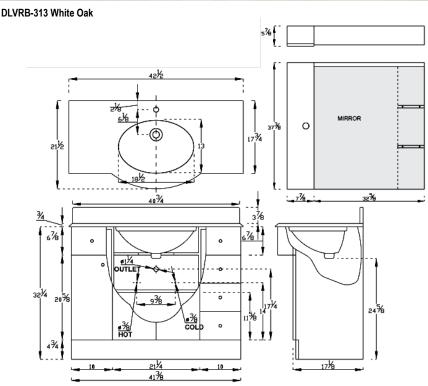
#### Features:

- 3/4" off-white marble top and backsplash with drilling for single hole faucet
- Vanity cabinet made of wood MDF
- Undermount white porcelain sink with overflow
- o Drawers with soft closing rail system
- o Adjustable self-closing door hinges
- Available in White and White Oak (wood veneer) colors
- o Durable water resistant polyurethane
- Optional mirror with side cabinet, two wood shelves and recessed halogen lights

Dimensions:

42 1/2"W x 21 1/2"D x 32 1/4"H









## 

# **DLVRB-133**EURODESIGN VANITY

Looking for a modern wall-mounted vanity? Have little space but still need storage for toiletries? This vanity may just be the answer. A hinged door storage compartment, open shelf for towels and toiletries are further enhanced by a hanging side cabinet.

A large square porcelain sink and sleek oval mirror complete this modern vanity set.



**DLVRB-133 Walnut** 

#### Features:

- Vanity cabinet made of wood MDF
- o Porcelain sink with overflow
- o Hinged door storage compartment
- Available in Red Oak (wood veneer) and Walnut (wood veneer) colors
- Durable water resistant polyurethane finish
- Optional wall-mounted side cabinet with adjustable self-closing door hinges
- Optional matching mirror Dimensions:

31 1/2"W x 19 3/4"D (wall mounted)

#### **DLVRB-314-147**

**EURODESIGN VANITY** 

If you love the look of this vanity, the only choice you have to make is which one of the four sizes works best for your bathroom. From the compact single sink model, to a double sink option with incredible storage space - all of these vanities come with fully assembled modular cabinets and marble countertops with add-on backsplashes.



DLVRB-314-147 White Oak

#### Features:

- Four different configurations of main and side cabinets
- 3/4" off-white marble top and backsplash with drilling for single hole faucet
- Vanity cabinets made of wood MDF
- Undermount white porcelain sink(s)
- o Drawers with soft closing guide rails
- o Cabinet doors with self-closing hinges
- Available in White and White Oak (wood veneer) colors
- Durable water resistant polyurethane finish
- Optional mirror(s) with glass shelves Dimensions:

314/64: 25 1/4"W x 21 5/8"D x 33"H 314/86: 33 7/8"W x 21 5/8"D x 33"H 314/108: 42 5/8"W x 21 5/8"D x 33"H 314/147: 58"W x 21 5/8"D x 33"H



DLVRB-314-147 White



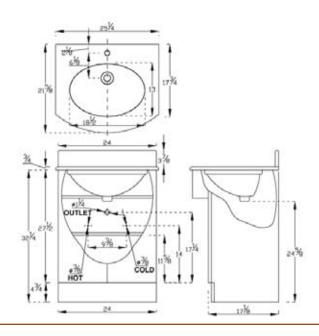


**DLVRB-314-64 EURODESIGN VANITY** 



WHITE OAK







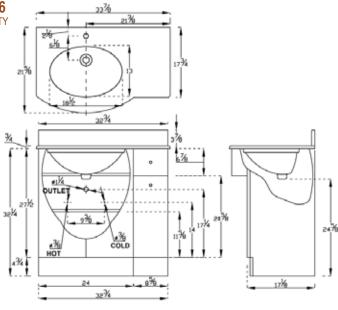




WHITE OAK



**DLVRB-314-108** 





EURODESIGN VANITY ... WHITE OAK WHITE 2478 4%

#### **DLVRB-315-147**

**EURODESIGN VANITY** 

This beautiful European stylish design vanity available in four sizes is sure to be the answer for your bathroom project. The amazing curved doors make this a one of a kind cabinet. Complimented by a marble countertop with a backsplash, these fully assembled vanities are made to fit any bathroom.

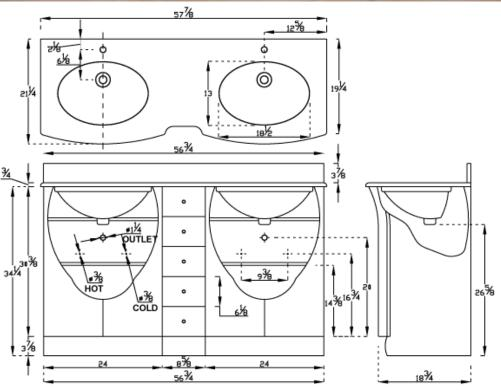


#### Features:

- Four different configurations of main and side cabinets
- 3/4" off-white marble top and backsplash with drilling for single hole faucet
- Undermount white porcelain sink(s) with overflow
- Spacious storage cabinets and drawers
- Full extension drawers with soft closing guide systems
- o Adjustable self closing door hinges
- o Cabinet available in Ivory color
- o Durable water resistant polyurethane
- Optional matching mirror

#### Dimensions:

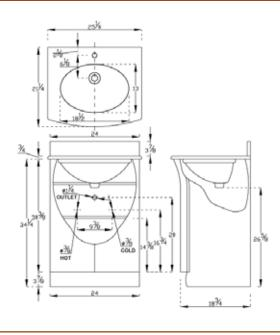
315/64: 25 1/4"W x 21 1/4"D x 34 1/4"H 315/86: 33 7/8"W x 21 1/4"D x 34 1/4"H 315/108: 42 5/8"W x 21 1/4"D x 34 1/4"H 315/147: 58"W x 21 1/4"D x 34 1/4"H





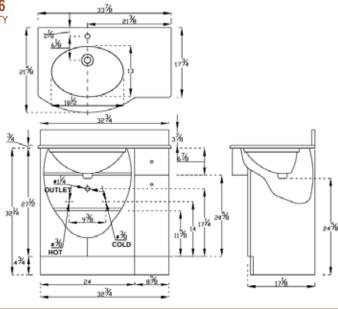


**DLVRB-315-64** EURODESIGN VANITY



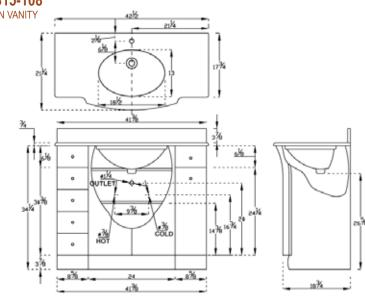


**DLVRB-315-86** EURODESIGN VANITY

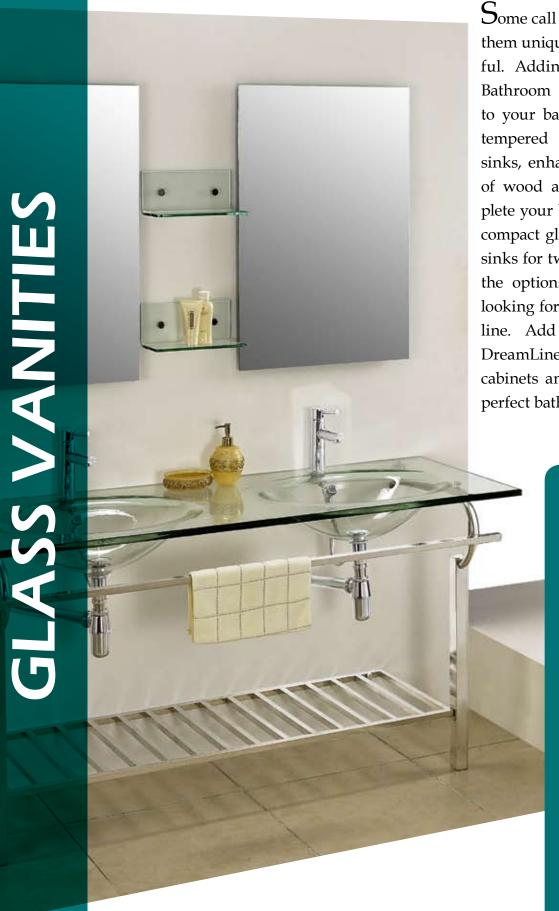




**DLVRB-315-108** EURODESIGN VANITY



## **GLASS VANITIES**



Some call them modern, some call them unique - we call them beautiful. Adding a DreamLine™ Glass Bathroom Vanity brings beauty to your bathroom. Sleek lines of tempered glass tops and vessel sinks, enhanced by a combination of wood and stainless steel complete your bathroom design. From compact glass vanities to beautiful sinks for two - you are sure to find the options and designs you are looking for in this exciting product line. Add a standard or designer DreamLine™ waterfall faucet, side cabinets and mirror for a pictureperfect bathroom vanity.

#### TABLE OF CONTENTS

49
50
50
51
51
52
52
53
53
54
54
55
55
56
56
57





#### **DLVG-1002 GLASS VANITY**



**DLVG-1002 Amber Glass** 



**DLVG-1002 Frosted Glass** 



**DLVG-1002 Grey Glass** 

- o 1/2" tempered natural color glass
- o Available in blue, amber, grey & frosted natural glass
- o Stainless steel wall bracket and towel bar
- o Single hole faucet drilling
- o Includes chrome finish umbrella drain & trap

## **GLASS VANITIES**



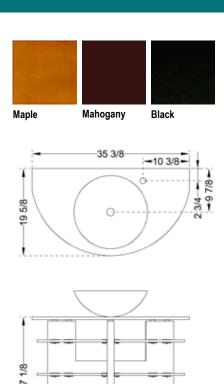
DLVG-105 Black

# **DLVG-105**GLASS VANITY

This glass vanity boasts a stunning modern bathroom vanity design to complete any bathroom renovation project. A glass countertop and six glass shelves below create a clear, welcoming impression with their smooth surfaces and rounded edges.

#### Features:

- o 5/8" tempered glass countertop
- Single hole faucet drilling
- Solid wood brackets & stainless steel hardware
- o Under counter glass shelves
- Available in black, mahogany or maple wood finishes
- Includes chrome finish umbrella drain & trap
- Optional side cabinet

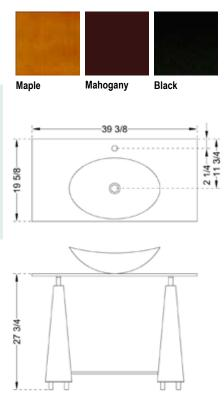


**DLVG-107 Maple** 

# **DLVG-107**GLASS VANITY

The unique modern design of this vanity combines four trapezoid leg supports with a tempered glass counter top and an above counter vessel sink. With its modern lines and minimalistic style this vanity is a perfect addition to any bathroom.

- 5/8" tempered glass countertop & vessel sink
- Wall-mount design with four base leg supports
- Solid wood brackets & stainless steel hardware
- Available in black, mahogany or maple wood finishes
- Single hole faucet drilling
- Includes chrome finish umbrella drain & trap
- o Optional side cabinet





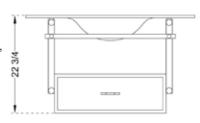


**DLVG-108 GLASS VANITY** 

Appealing wall mounted clear glass vanity countertop and seamlessly integrated sink. This vanity comes with undersink drawer and integrated towel bar completing an open space functional design.

## Maple Mahogany Black

39 3/8



#### Features:

- o 5/8" tempered glass countertop with seamlessly integrated sink
- o Wood veneered MDF drawer in black, mahogany or maple finishes
- Stainless steel wall bracket and towel bar
- o Single hole faucet drilling
- o Includes chrome finish umbrella drain & trap
- o Optional side cabinet

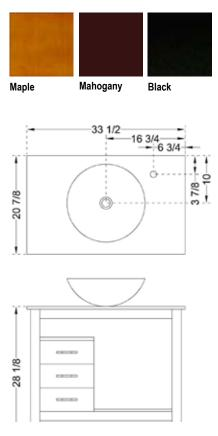


**DLVG-204** 

**GLASS VANITY** 

This beautiful and functional vanity features clean and modern lines and adds visual appeal to any bathroom. Three drawers and two levels of shelving provide a perfect option for storing towels and toiletries.

- o 5/8" tempered glass countertop
- o Three drawers & two levels of shelving
- Solid wood frame with legs and wood veneered MDF drawer
- o Available in black, mahogany or maple wood finishes
- Single hole faucet drilling
- o Includes chrome finish umbrella drain & trap
- o Optional wall cabinet



**DLVG-204 Mahogany** 

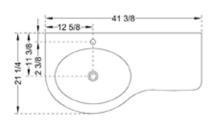
## **GLASS VANITIES**

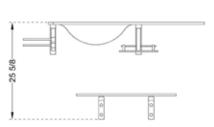
# **DLVG-118**GLASS VANITY

Add this wall-mounted glass vanity set with soft curving contours and clear inside glass shelves to your powder room or bathroom. A countertop with seamlessly integrated sink completes the look.

#### Features:

- 5/8" tempered glass countertop with integrated sink
- o Two lower glass shelf
- Stainless steel wall bracket and towel bar
- Single hole faucet drilling
- o Glass basin with overflow
- Includes chrome finish umbrella drain & trap



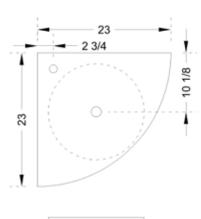




#### DLVG-1103 GLASS VANITY



Corner mount bathroom vanity combining space-saving design with modern appeal. An integrated towel bar and convenient glass vessel sink add to the function and beauty of this vanity.

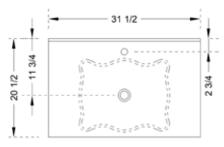




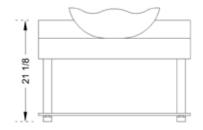
- o 1/2" tempered glass countertop
- Space-saving corner-mount design
- o Single hole faucet drilling
- Stainless steel wall bracket with integrated towel bar
- o Includes chrome finish umbrella drain & trap

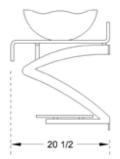


# **DLVG-209**GLASS VANITY



A modern wall-mounted bathroom glass vanity boasting a space-saving design that does not compromise style. Lower glass shelf provides convenient storage for towels and toiletries.





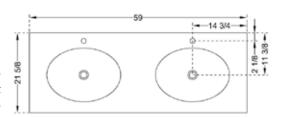
#### Features:

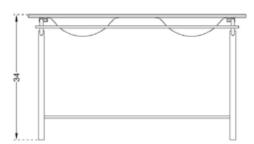
- Wall-mount 5/8" tempered glass countertop
- o Stainless steel wall bracket assembly
- o Lower glass shelf
- o Single hole faucet drilling
- o Includes chrome finish umbrella drain & trap

#### DLVG-205 GLASS VANITY



This modern vanity includes impact resistant tempered glass countertop with two seamlessly integrated sinks and spacious lower shelf. The unique design provides ample room for two and is a great addition to any contemporary bathroom.





- Wall-mount design with 3/4" thick tempered clear glass countertop and two base leg supports
- Stainless steel wall mounted bracket with integrated towel bar
- o Drilled for two single hole faucets
- o Stainless steel storage shelf
- Basins include overflows
- o Includes chrome finish umbrella drains & traps

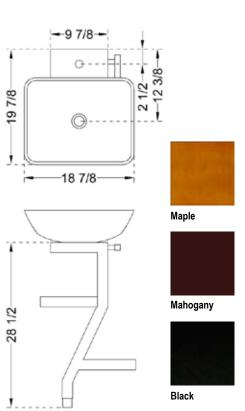
## **GLASS VANITIES**

#### **DLVG-208 GLASS VANITY**

This attractive bathroom vanity combines an efficient space saving design with modern style. With its clean and sleek lines it is quintessentially contemporary. Combine the base with optional vessel sink and faucet for a truly unique design.

#### Features:

- o Wall-mount design with two base leg support
- o Two integrated shelves and stainless steel towel bar
- Solid wood base and shelves
- o Choice of black, mahogany or maple wood finishes
- o Combine with a choice of a glass basin
- Single hole faucet drilling
- o Includes chrome finish umbrella drain & trap



**DLVG-615** 

**GLASS VANITY** 



**DLVG-208 Black** 

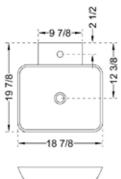


**DLVG-615 Mahogany** 

This vanity features a compact design well suited to smaller bathrooms. It has a compartment storage cabinet and one pull-out bottom drawer. Combine the base cabinet with one of the optional glass vessel sinks and faucets for a truly unique design.



- o Storage compartment with hinged door
- Pull-out bottom cabinet drawer
- Wood veneered MDF cabinet
- o Available in black, mahogany or maple wood finishes
- Selection of a glass basins
- Single hole faucet drilling
- o Includes chrome finish umbrella drain & trap







#### DLVG-206 / 2061 GLASS VANITY

Transparent tempered glass countertop, one or two vessel sinks and a floor cabinet complete the design of these vanities. Glass sinks complement the clean lines of the countertop while the three drawer cabinet provides convenient storage for toiletries.



DLVG-206 Maple

#### DLVG-206 - Features:

- Wall-mount 3/4" tempered glass countertop
- o Stainless steel wall brackets and towel bar
- o Combine with choice of two glass basins
- Wood veneered MDF cabinet in black, mahogany or maple finishes
- o Drilled for two single hole faucets
- o Includes chrome finish umbrella drains & traps



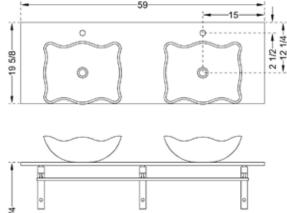
Maple

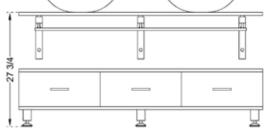


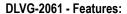
Mahogany



Black







- Wall-mount 3/4" tempered glass countertop
- o Stainless steel wall brackets and towel bar
- o Combine with choice of a single glass basin
- o Reversible for "right" and "left" configuration
- o Wood veneered MDF cabinet in black, mahogany or maple finishes
- o Single hole faucet drilling
- o Includes chrome finish umbrella drain & trap



DLVG-2061 Black



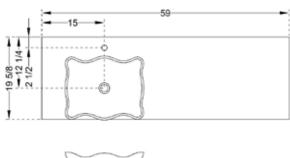
Maple

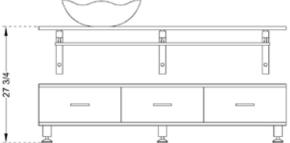


Mahogany



Black





## **GLASS VANITIES**



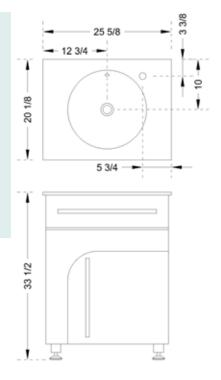
## **DLVG-2261**

**GLASS VANITY** 

This compact eye-catching bath-room vanity cabinet combines modern look with great functionality and adds a perfect final touch to your bathroom. You'll immediately appreciate the unique visual appeal of the door finished in maple color, contrasted by the black finish of the rest of the bathroom storage cabinet. Black glass countertop with seamlessly integrated basin completes the unique look of this vanity.

#### Features:

- 5/8" one piece black glass counertop with seamlessly integrated basin
- Wood veneered MDF storage cabinet for bathroom accessories
- o Stainless steel towel bar
- Adjustable chrome leveling legs
- o Drilled for single hole faucet
- o Includes chrome finish umbrella drain & trap



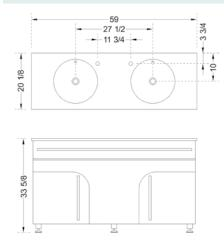


#### DLVG-2262 GLASS VANITY

#### Features:

- 5/8" one piece double sink black glass counetop with seamlessly integrated basin
- Wood veneered MDF storage cabinet for bathroom accessories
- o Stainless steel towel bar
- Adjustable chrome leveling legs
- Drilled for two single hole faucets
- Includes chrome finish umbrella drains & traps

This eye-catching double sink bathroom vanity cabinet combines modern look with great functionality and adds a perfect final touch to your bathroom. It has a unique visual appeal of the maple color finished door, contrasted by the black finish of the rest of the large bathroom storage cabinet. Black glass countertop with seamlessly integrated basin completes the unique look of this vanity.

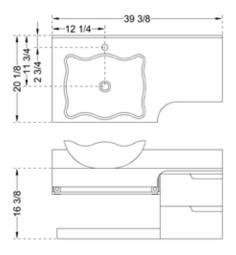






# **DLVG-2112**GLASS VANITY

This bathroom glass vanity combines a tempered glass vanity top in maroon color with wood veneered MDF frame wand storage drawers. Adding beauty to the already functional design are the vanity's matching maroon color glass vessel sink and wood finish.



- o 5/8" tempered maroon color glass countertop
- o Efficient wall-mount design
- o Stainless steel wall brackets and towel bar
- o lower shelf and two storage drawers
- o Single hole faucet drilling
- o Includes chrome finish umbrella drain & trap

Natural Color Glass Vessel Sinks

Select a natural color glass vessel sink from over thirty unique designs. Each sink is made of tempered 1/2" clear glass or natural color glass with highlights of Amber, Blue, Grey or Green. Add a traditional vessel sink faucet or a waterfall faucet with matching glass color plate for a truly unique bathroom design.



## **DLBG-01** CLEAR BLUE GREEN GREY AMBER 21 3/4 **DLBG-07** CLEAR GREEN GREY AMBER DLBG-08 CLEAR BLUE GREEN GREY AMBER




## **DLBG-12** BLUE CLEAR GREEN GREY AMBER **DLBG-15** CLEAR BLUE GREEN GREY 324 AMBER **DLBG-17** 5 12 BLUE CLEAR GREEN GREY 13/4 AMBER





Glass Plates with Polished Brass Finish Waterfall Faucet

## **STONE VANITIES**



The question asked the most about our Stone Vanities and Stone Vessel Sinks is - "Are these art or vanities?" Well, we would like to think that they are a little of both. Made from your choice of a number of natural stone types like Honey Onyx or Emperador Dark, these beautiful hand-made sinks are at the center of any designer bathroom project. Options like stone framed mirrors and matching stone waterfall faucets further enhance the stone bathroom vanity ensemble. Handcrafted of the finest natural materials, each of these beautiful vanities is truly a one of a kind work of art.

**Note:** Pictures of products made of natural stone may vary from color and texture variations found on actual products.

#### **TABLE OF CONTENTS**

DLVNF-V1	61
DLVNF-V8	62
DLVNF-V31	62
DLVNF-V20	63



# **DLVNF-V1**STONE VANITY

This natural stone vanity includes semi-circular countertop, round pedestal base, vessel sink and matching oval mirror. The polished stone surface adds a great look. The back of the pedestal is hollow hiding most of the drain and trap plumbing. Add a traditional vessel sink faucet or a waterfall faucet with matching stone plate for a truly unique look.







#### Features:

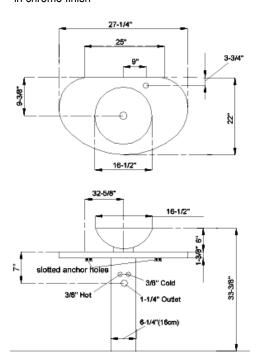
EMPERADOR DARK

o Hand-made semi-circle design vanity countertop

**CHINA BIANCO** 

SILVIA FADL

- Above counter vessel sink, pedestal base and oval mirror
- Available in six different stone types
- Single hole faucet drilling
- Includes push button umbrella drain and trap in chrome finish



## **STONE VANITIES**



#### **DLVNF-V8** STONE VANITY

This hand-carved stone vanity is beautifully designed with matching square pedestal and large square stone framed mirror. The single piece countertop rests on a pedestal hiding most of the drain and trap plumbing. Add a traditional vessel sink faucet or a waterfall faucet with matching stone plate for a truly unique look.







Features:

slotted anchor

Hand-made single piece countertop

1-3/4

3/8" Cold

1-1/4" Outlet

- Square pedestal base and square matching mirror
- Available in four different stone types
- o Pedestal features carved grooves
- o Single hole faucet drilling

7/8" Hot

o Includes push button umbrella drain and trap in chrome finish

# EMPERADOR DARK

#### **DLVNF-V31** STONE VANITY

This compact stone pedestal vanity is a perfect addition to any small bathroom. Design includes a single piece sea-shell vessel sink with integrated countertop. The vessel sink and countertop combination rests on hexagonal pedestal hiding most of the drain and trap plumbing. Add a traditional vanity sink faucet or a waterfall faucet with matching stone plate for a truly unique look.



HONEY ONYX

CHINA BIANCO

slotted anchor holes

23-5/8

- Hand-made single piece countertop and vessel sink
- o Hexagonal pedestal base and oval mirror
- o Available in six different stone types
- Single hole faucet drilling
- o Push button umbrella drain and trap in chrome finish





Artistic hand-carved stone double sink vanity adds beauty and function to your bathroom. Two under mount vessel sinks with overflows are attached to the polished countertop. The stone countertop with sinks rests on two round pedestals hiding most of the drain and trap plumbing. Add traditional vessel sink faucets or waterfall faucets with matching stone plates for a truly unique look.

# **DLVNF-V20**STONE VANITY



## **STONE VESSEL SINKS**

#### **DLVNF-001** STONE VESSEL SINKS

A combination of beautiful natural stone and impeccable craftsmanship go into the creation of each DreamLine<sup>TM</sup> stone vessel sink. Choose from hand-made models in a selection of stone types and a variety of shapes for a contemporary above-counter sink design. Add a traditional vessel sink faucet or a waterfall faucet with matching stone plate for a truly unique look.

Note: Pictures of products made of natural stone may vary from color and texture variations found on actual products.



with optional Waterfall Vanity Faucet DLFHD-711CH





















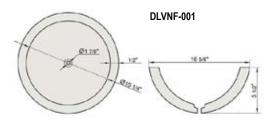














#### **DLVNF-074** STONE VESSEL SINKS







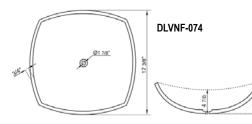












# WATERFALL FAUCETS WITH STONE PLATES



#### **Stone Plates with Chrome Finish Waterfall Faucet**



Stone Plates with Polished Brass Finish Waterfall Faucet



#### SINGLE-HOLE VANITY FAUCETS



DLFHD-1283CH Chrome Finish



DLFHD-4011CH Chrome Finish



DLFHD-81362CH Chrome Finish



DLFHD-81361CH Chrome Finish



DLFHD-30142CH Chrome Finish



DLFHD-30141CH Chrome Finish



DLFHD-30042AB Antique Brass



DLFHD-30041AB Antique Brass



DLFHD-6006CH Chrome Finish



DLFHD-509CH Chrome Finish



DLFHD-3101CH Chrome Finish



DLFHD-3001CH Chrome Finish



DLFHD-3001PB Polished Brass Finish



DLFHD-909CH Chrome Finish



DLFHD-909PB Polished Brass Finish

#### **WATERFALL VANITY FAUCETS**











#### TREE-HOLE VANITY FAUCETS



DLFHD-223-97CH Chrome Finish



DLFHD-223-97PB Polished Brass Finish



DLFHD-225-98CH Chrome Finish



DLFHD-225-98PB Polished Brass Finish



DLFHD-224-99CH **Chrome Finish** 



DLFHD-224-99PB Polished Brass Finish



DLFBJ-6912AB **Antique Brass Finish** 

#### **BATH TUB FAUCETS**



DLFHD-123-97CH **Chrome Finish** 



Polished Brass Finish



DLFHD-124-99CH **Chrome Finish** 



DLFHD-124-99PB Polished Brass Finish



DLFHD-125-98CH **Chrome Finish** 



DLFHD-125-98PB Polished Brass Finish

#### **VANITY PLUMBING**

#### Pop-Up Drain with Large Cap



DLVHD-ACC-D1-CH



DLVHD-ACC-D1-PB Polished Brass



DLVHD-ACC-D1-AB **Antique Brass** 

#### Pop-Up Drain with Small Cap



DLVHD-ACC-D3-CH Chrome



DLVHD-ACC-D3-PB **Polished Brass** 



DLVHD-ACC-D3-AB **Antique Brass** 

#### Pop-Up Drain with Small Cap & Overflow



DLVHD-ACC-D2-CH



ALSO AVAILABLE:

DLVHD-ACC-D2-PB **Polished Brass** 



DLVHD-ACC-D2-AB **Antique Brass** 

#### Trap



DLVHD-ACC-T1-CH



DLVHD-ACC-T1-PB Polished Brass



DLVHD-ACC-T1-AB **Antique Brass** 

# Bathroom of Your Dreams

# Dream Line Bath Authority.

# Showers + Steam + Vanities

BathAuthority, LLC
909 Louis Drive, Warminster, PA 18974, USA
Tel: +1-866-731-8378
Fax: +1-866-227-9245
sales@BathAuthority.com
www.BathAuthority.com